

Feature Overview



Introducing: Support for Al-Generated Product Summary and Description for Network Catalog Products BNCAT-2497

Feature Description

This feature enables suppliers to generate the product summary and description of a network catalog product using Al. The existing product information such as product name, product description, product summary, manufacturer name, and product category as per UNSPSC category code will be used to generate the product summary and product description. In addition to the existing product information, suppliers can also add more details as prompts to generate Al-enhanced product summary and description. It enables suppliers to better organize the content and improve readability.

Key Benefits

1. Empowers suppliers with Al assistance in catalog information grooming, for a simpler and faster catalog-upload process

2. Provides suppliers with well-written product summaries and descriptions, enabling them to rank higher in buyer search results

Audience:

Supplier

Enablement Model:

Customer Configured

Applicable Solutions:

Network Catalog

Product Description and Summary Generation in Network Catalog

Enabling suppliers to generate appealing and detailed product summary and product descriptions



- Suppliers struggle to provide detailed product summary and description of the products leading to poor data quality.
- Inadequate product information leads to buyer's disinterest in supplier's products resulting in loss of business opportunities for suppliers.
- Incomplete product descriptions and summary hampers suppliers search ranking



- Suppliers can leverage the power of Gen AI to generate detailed and appealing product descriptions and product summaries.
- Available product attributes such as product name, UNSPSC category, manufacturer name and manufacturer part number can be used to generate detailed product description and point vise product summaries for the products.



- Better product descriptions and product summaries builds buyers trust in the supplier's product.
- Reduces supplier efforts to create appealing product description and summary.
- Improvers the overall quality of the product catalog of the supplier.
- · Improves in search effectiveness for buyers
- Improves overall user experience for both buyers and suppliers

Existing product attributes such as product name,
UNSCP Category,
Manufacturer name,
manufacturer part number etc
are taken as input

Al capability generates response text



Supplier reviews the generated product description and summary



Supplier reviews and accepts or adjusts and then saves the generated input



Business Value

Increases number of high quality product listings on Network Catalog Marketplace resulting in improved buyers trust and increases new business opportunities for suppliers

Business Impact Reference

Impact applicable for catalog managers, sales team and business owners in supplier organization using SAP Business Network Catalog

Applicable Industries

Use case is applicable across industries

Enablement Steps & Notes

Enablement Mode: Customer Configured

Steps:

- 1. Supplier admin can go to the Profile > Settings > Gen Al settings
- 2. Check Catalog to enable use of Gen Al for network catalog.
- 3. Save settings

Prerequisites, Restrictions, Cautions

Prerequisites

- Supplier should have Enterprise Account to access Network Catalog
- Supplier user should have Catalog Product manager or Admin role

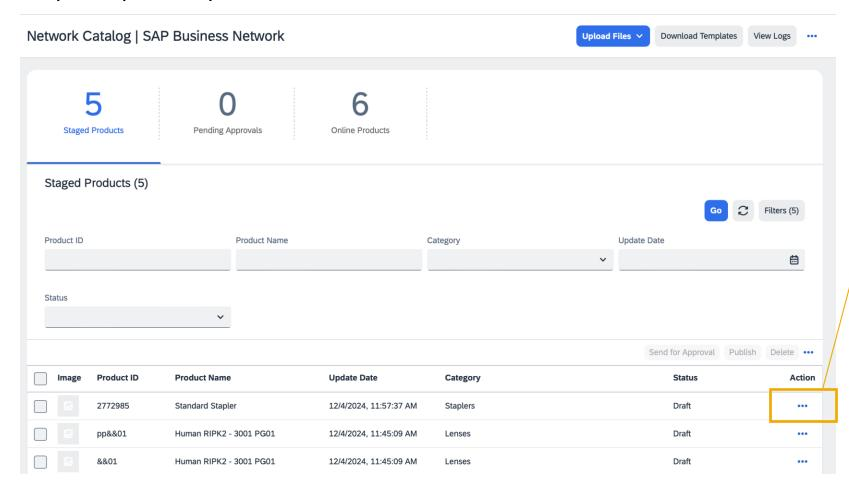
Restrictions

 Gen Al feature for Product Summary and Product Description generation is only applicable for product summary and description fields.

Cautions

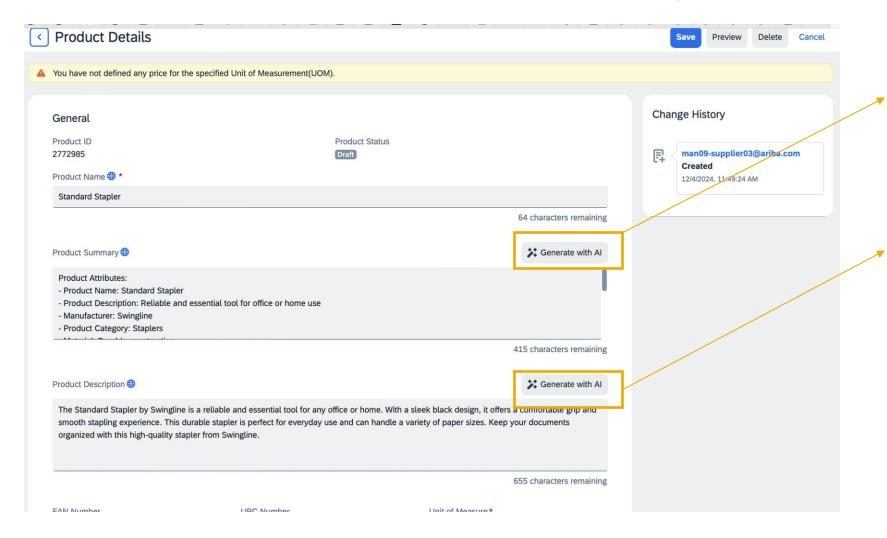
- Artificial intelligence can create plausible results, however it can also make incorrect assumptions. Make sure you have reviewed all content generated by Al and adjusted as per your needs.
- Users should not add their personal information (Personal Identification numbers, social security numbers etc.) for response generation.
- Users should always use polite language in the free text section.

Step 1: Open the product in Edit view



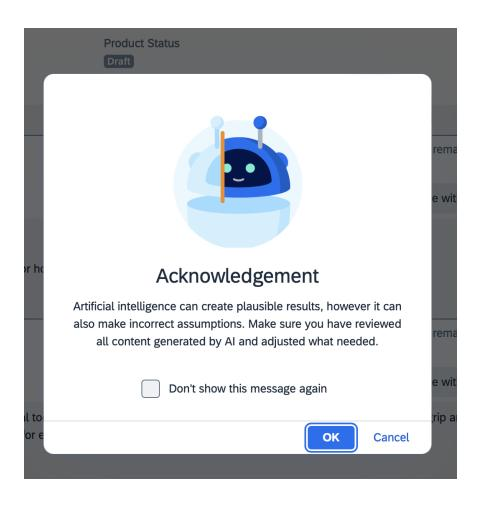
Click on the three dots to open products in the edit view

Step 2: See the Generate with Al buttons for product summary and description fields

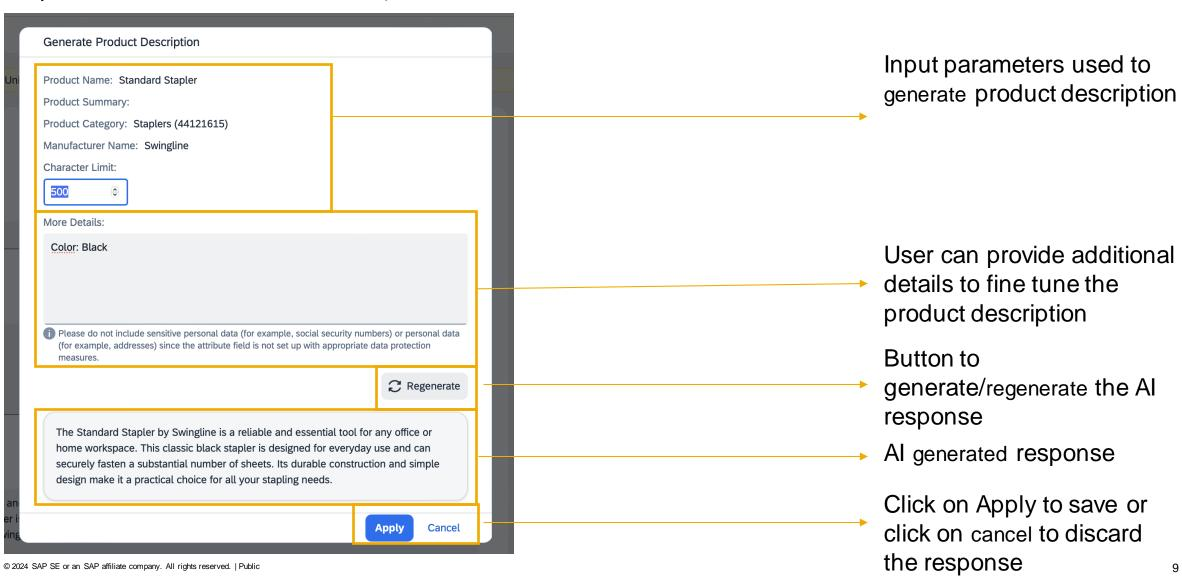


Generate with AI button is available for product summary and description field in the Edit view of the products in Network Catalog

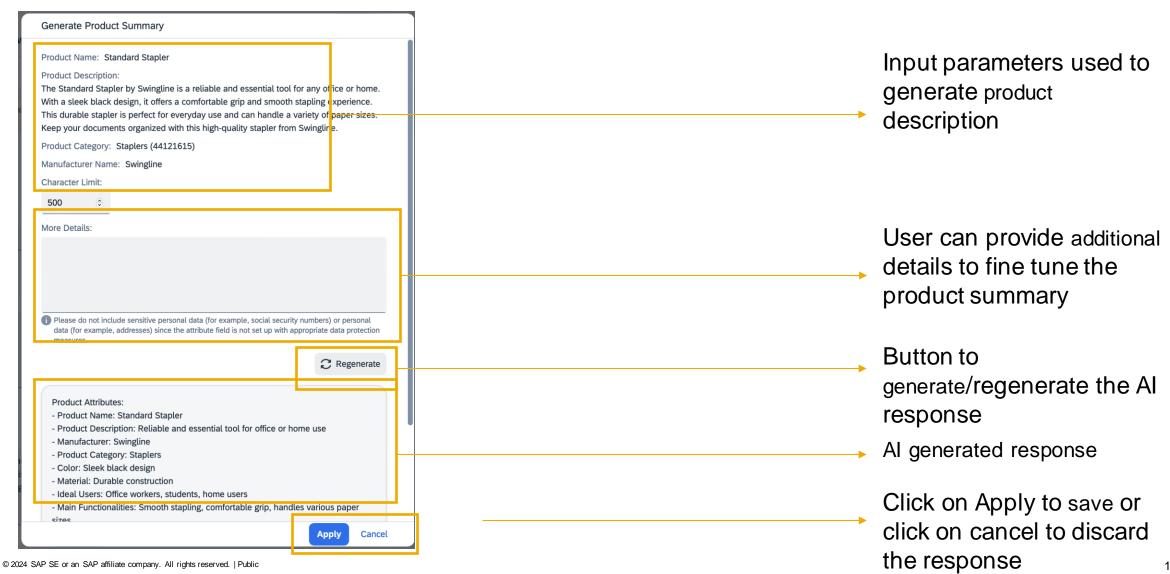
Step 3: Click on Generate with Al button to read through the Al acknowledgement



Step 4: Generate the Product Description



Step 5: Generate the Product Summary



Thank you.



Follow us









www.sap.com/contactsap

© 2024 SAP SE or an SAP affiliate company. All rights reserved.

No part of this publication may be reproduced or transmitted in any formor for any purpose without the express permission of SAPSE or an SAP affiliate company. The information contained herein may be changed without prior notice. Some software products marketed by SAPSE and its distributors contain proprietary software components of other software vendors. National product specifications may vary. These materials are provided by SAP SE or an SAP affiliate company for informational purposes only, without representation or warranty of any kind, and SAP or its affiliated companies shall not be liable for errors or omissions with respect to the materials. The only warranties for SAP or SAP affiliate company products and services are those that are set forth in the express warranty statements accompanying such products and services, if any. Nothing herein should be construed as constituting an additional warranty. In particular, SAP SE or its affiliated companies have no obligation to pursue any course of business outlined in this document or any related presentation, or to develop or release any functionality mentioned therein. This document, or any related presentation, and SAP SEs or its affiliated companies' strategy and possible future developments, products, and/or platforms, directions, and functionality are all subject to change and may be changed by SAPSE or its affiliated companies at any time for any reason without notice. The information in this document is not a commitment, promise, or legal obligation to deliver any material, code, or functionality. All forw ard-looking statements are subject to various risks and uncertainties that could cause actual results to differ materially from expectations. Readers are cautioned not to place undue reliance on these forward-looking statements, and they should not be relied upon in making purchasing decisions. SAP and other SAP products and services mentioned herein as well as their respective logos are trademarks or registered trademarks of SAP SE (or an SAP affiliate company) in Germany and other countries. All other product and service names mentioned are the trademarks of their respective companies. See www.sap.com/trademark for additional trademark information and notices.

