SAP Ariba M

## Guide for Supplier - Supplier Self-service: Convert Enterprise account to Standard account

SAP 2023

Public



There is now a feature for suppliers to **proactively** take the **first step** to convert supplier's Enterprise account to Standard account from within supplier's Business Network portal.

**Important Note:** whether self-conversion is successful depends on the **eligibility check** (refer to next slides).

If supplier **do not** pass eligibility check for account conversion, supplier is required to perform necessary action (e.g. clear outstanding bills) or raise downgrade ticket via Ariba Support before their Enterprise account can be downgraded.

• Helpful link: <u>How to raise ticket for downgrading account type for Supplier (ariba.com)</u>

Next slides show step by step guide how supplier can use "Convert to Standard account" function

Supplier Account Administrator will be able to view this feature.

- 1. Click user initial at the top right corner of the screen
- Click "Convert to Standard account"

								<u> </u>
SAP	Business Network 🔻 Enterpris	e Account						0
Home	Enablement Workbench	Orders ~ Fulfillment >	<ul> <li>Invoices &lt; Payments </li> </ul>	<ul> <li>Catalogs</li> <li>Reports ~</li> </ul>	Messages			
			Orders and Releases	Customer Corp.	Exact match V Order number	r Q	(2)	com Convert to Standard account
		and the second	11-11-	Caller		7		My Account
	Ove	erview Getting started						Link User IDs
								Contact Administrator
		0	0	0	0	0	2	Switch to Test Account
		New orders	Items to confirm	Orders	Orders to invoice	Invoices	More	Module 7 Vendor
		Last 31 days	Last 31 days	Last 31 days	Last 31 days	Last 31 days		ANID: Premium Package

3. Click "Check eligibility now" to run a system check. Supplier need to meet all eligibility criteria in order to convert.

SAP Business Network - Enterprise Account		0	
Home Enablement Workbench Orders - Fulfillment - Invoices - Payments - Catalogs Reports - Me	essages	Create 🗸	000
< Convert to Standard account			
You can convert your Enterprise account to a free Standard account. However, in doing so you no longer hav features, and priority customer support. See also What is the difference between Enterprise and Standard acc		ations, supply chain collaboration	
Account change eligibility check	1		
<ul> <li>You must meet ALL the eligibility criteria below to convert to a standard account.</li> </ul>			
• All criteria that pass the eligibility check will have a green checkmark ( $\checkmark$ ) under "Status".	Criteria	Status	Action
3 Check eligibil	ity now Subscription fees You must not have any outstanding fees.	✓ None needed	
	External integration You must remove external integration configured as well as Profile URL in cXML setup.	✓ None needed	
Read and review carefully the criteria listed in this page, take necessary actions to ensure you	SAP Supply Chain Collaboration Your SAP Supply Chain Collaboration relationship status must be disabled.	✓ None needed	
meet all eligibility criteria to downgrade.	Document archiving You must not have any Long-term document archiving configured or you will lose access to the archive.	✓ None needed	
	Invoice archiving You must not have any Invoice Archiving configured or you will lose access to the archive.	✓ None needed	
	Enablement tasks		

Chain Financing.

You must not have an pending enablement task related to Supply

 $\checkmark$ 

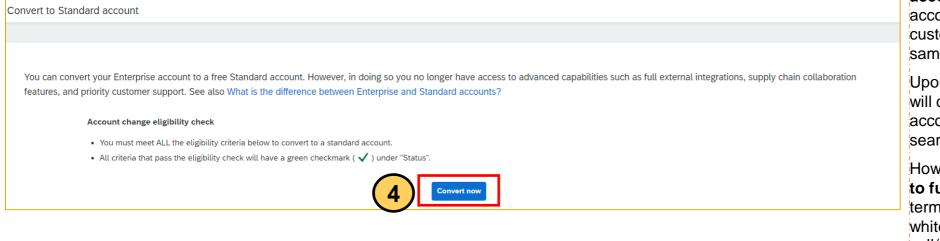
None needed

- If supplier is not eligible, the status will show a red "X" and will provide next actions supplier needs to take to become eligible.
- Once supplier corrects each failed criteria, they can click "Re-check eligibility" to go through the checks again until all criteria is satisfied.
- Links under Actions will direct the supplier to the appropriate page to make corrections.
- Error will appear at the top of the page if the supplier is a Multi-Org Account and direct the supplier to contact Support (support.ariba.com/item/view/192530)

Account change eligibility check		
· You must meet ALL the eligibility criteria below to convert to a stan	dard account.	
All criteria that pass the eligibility check will have a green checkma	rk ( 🗸 ) under "Statu	s".
	Re-check eligibility	stay with Enterprise account
L		
8 You need to review and take appropriate action to resolve the criteria liste	d below marked with a re	ed (×) under "Status".
Criteria	Status	Action
Subscription fees	1	None needed
You must not have any outstanding fees	•	Hole needed
External integration		*
You must remove external integration configured as well as	×	Remove cXML setting (Profile URL) and external integration configured
Profile URL in cXML setup		
SAP Supply Chain Collaboration		
Your SAP Supply Chain Collaboration relationship status must	×	Contact your buyers to disable your supply chain collaboration relationship:
be disabled.		< buyer_contacts.csv  >  Only shows SCC buy
Document archiving		
You must not have any Long-term document archiving	×	Disable long term document archival settings
configured or you will lose access to the archive.		
invoice archiving		
You must not have any Invoice Archiving configured or you will	×	Disable invoice archival settings
ose access to the archive		

	Convert to Standard account
0	8 Your account is part of a multi-organizational billing structure and can't be converted to a standard account. For further assistance please contact SAP Ariba Network Operations.
	You can convert your Enterorise account to a free Standard account. However, in doing so you no longer have access to advanced capabilities su

#### 4. If supplier meet all eligibility criteria, there will be "Convert now" button on screen.



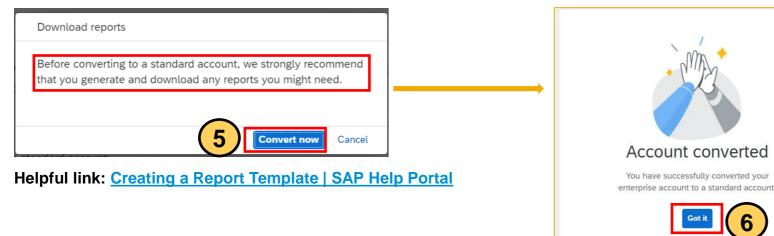
Important note: Converting to Standard

**account** means you will use Standard account to transact with **ALL** your existing customer relationships connected to the same SAP Ariba Network account.

Upon converting to Standard account, you will continue using the same Ariba Network account with the same ANID and still able to search for previous documents history.

However, **you will no longer have access to functionalities such as** reporting, longterm documents archiving, integration and white-glove Ariba support (1:1 call/email/chat).

5. Read carefully the pop-up notice, **download reports if needed** before clicking "**Convert now**" again to convert your account from Enterprise to Standard account. A pop-up notice will display once your account is successfully converted.

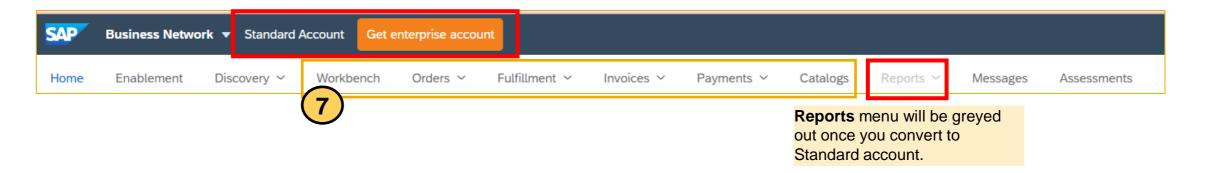


6. Click "**Got it"** to go back to Home page

7. After conversion, your account type would be **Standard account**. Start working on your documents from **Workbench or the documents tabs** 

Only upgrade to Enterprise account if necessary and already discussed with your organization.

Important note: Enterprise account usage is subjected to fees, payable by supplier



Helpful links to help you get familiar and efficiently transact as a Standard account supplier

- SAP Business Network Supplier InfoPack for Standard Account (ariba.com)
- Welcome to your SAP Business Network Standard Account (ariba.com)
- Standard account How-to video tutorials playlist: <u>Kaltura Embed Player iFrame</u>



# Thank you.

