

Feature at a Glance

Enhancements to PunchOut catalog configuration and creation (NP-32037)

Content Owner: Sildy Augustine Target GA: November, 2022



© 2022 SAP SE or an SAP affiliate company. All rights reserved. | Public

Feature at a Glance

Introducing: Enhancements to PunchOut catalog configuration and creation

Customer challenge

The PunchOut L1 creation steps

- Were spread across different areas of the product
- Had functionality that was split between different sections of the experience leading to suppliers having to spend extra effort in creating L1 catalogs
- Only one PunchOut URL specification was
 possible across all buyers

Meet that challenge with SAP Ariba

The Improved process provides the following key capabilities:

- Provides one single interface to configure your PunchOut configurations
- Provides the capability to provide one L1 index file template that can be re-used across buyers while creating your index catalog

Experience key benefits

- Suppliers can now specify different PunchOut URLs for different buyers (Note: we still support only one URL per buyer)
- They can specify the creation of an index file template that can be re-used to create a catalog subscription
- Server Name Identification is turned on by default for PunchOut URLs and you have the capability as a supplier to turn it off without Ariba Support involvement

Solution area

Ariba Network, Suppliers

Implementation information

This feature is automatically on for all customers with the applicable solutions but requires customer configuration.

Existing configurations will be migrated over to the new setup automatically and will require no steps from the user.

Prerequisites and Restrictions

Ariba Network supplier catalog capability

Feature at a Glance

Introducing: Enhancements to PunchOut catalog configuration and creation

Detailed feature information – Feature Scope

This feature improves the L1 PunchOut catalog creation process by consolidating the Punchout creation configurations into one interface, changing the current 'Create PunchOut Only' experience into the ability to specify a L1 index file starter with the mandatory information filled in so that can be re-used to quickly create catalog subscriptions for buyers.

PunchOut Configuration changes

Introducing: Enhancements to PunchOut catalog configuration and creation

- A. 'Create PunchOut Only' has been from the Catalog listing page
- B. New Tab for Punchout Configuration
- c. Existing catalogs will be under the Section
- **D**. From 'Create Standard' renamed

Catalogs

	sa sa	P Business	Network 🗕 Ente	rprise Account	AW Opt	ions Full PAGE REI global scope co	RESH: ntent changed VBScript?	← Back	to classic view					? 💶
en dropped	Hom			Orders 🗸	Fulfilln	nent 🗸 Inv	oices 🗸 Pay	vments ∨	Catalogs	Reports 🗸				Create 🗸 🔐
iration		alogs		ng the catalog c	lashboard. C	atalog files mus	t be CIF, cXML, o	r Excel files (.ci	if, .xml, .xls or	.zip). Some customers m	night have defined	specific catalog val	idation rules, which	you can view on the Ma
the 'File'	1.1	Curto	mer Name 1	Catalog Name	Version	File Name		Time S	ize Visibilit	y Created By		Date Created	Status	Date Status Received
		None		Test001	1	979Punchout	.cif		49	jU-dzYR0IOb60e48	88cc1496100266	26 Nov 2021	Validated	Date Status Received
ed to 'Create	е'		g Organization v06-001	TestPunchOut	1	CIF?	ePunchOut.xls	cir A ²	B Private	jU-dzYR0IOb60e48 lastName	88cc1496100266	26 Nov 2021	4 Errors Found by Ariba Network	
		L View	/Edit Test	Dele	ete 🔻	Create Star	ndard Cr	eate Punchout	Only	Refresh Catalo	g Name		Search Ca	italog
ogs B														
PunchOut Configuratio		log dashboard	d. Catalog files mus	t be CIF, cXMI	L, or Excel	files (.cif, .xml	, .xls or .zip). So	ome custome		Iew e defined specific cata		ules, which you c Page 2	an view More	
Customer Name	Catalog Name	Version	File Name	Туре	Size	Visibility	Created By			Date Created ↓	Status	Date Sta	tus Received	
ABC Company Inc	cate\$%#_?J	1	catalog_file.cif	CIF3.0	776 B	Private	jU-thwFGkVV5 lastName	5c628e1f1011	14609524	6 May 2020	Pending Buyer Validation			
ABC Company Inc	Harsh_cXML_2	1	cif30-1 copy 2.cif	CIF3.0	2 KB	Private	jU-thwFGkVV5 lastName	6c628e1f1011	14609524	24 Mar 2020	Published			
ABC Company Inc	Harsh_cXML_1	3	cif30-1 copy.cif	CIF3.0	763 B	Private	jU-thwFGkVV5 lastName	6c628e1f1011	4609524	23 Mar 2020	Validated			
ABC Company Inc	Harsh_cXML_1	2	cif30-1.cif	CIF3.0	763 B	Private	jU-thwFGkVV5 lastName	c628e1f1011	14609524	23 Mar 2020	Validated			
ABC Company Inc	Harsh_cXML_1	1	cif30-1	CIF3.0	763 B	Private	jU-thwFGkVV5 lastName	6c628e1f1011	4609524	23 Mar 2020	Validated			
L View/Edit	Test	Delete 🔻	Create	Refr	esh	Catalog Nan	ne		Search Cata	log				

Introducing: Enhancements to PunchOut catalog configuration and creation

PunchOut URL specification –		 The Punchout URL and Pricing updates has been moved to Catalogs listings. On the Catalog page, clincan set up Punchout URL and Pricing updates. 	ck Create Punchout, then you
and Pricing updates are moved to the Catalogs section under	cXML Setup	cxML is an electronic format for sending and receiving business documents. * Indicates a required field	
PunchOut Configuration tab from Electronic Order Routing -	cXML is an electronic format for sending and receiving business documents. * Indicates a required field	Authentication Method	
 Configure cXML (native) integration 	Authentication Method Arite Network requires an authentication method to process all cXML documents it validates.		
	Select an authentication method: 💦 This selection	on will refresh the page content.	
	Current Shared Secret: *	Catalog	gs
	New Shared Secret: *	① File	PunchOut Configuration
	Confirm Shared Secret: *	Manage	catalogs for your customers using the catalog
	Profile URL		
		m your organization. Ariba Network sends a ProfileRequest transaction once in 24 hours when it needs to send a cXML document and caches the a Network needs to send you a cXML document, it gets your updated cXML profile. It is recommended that you use the ProfileRequest method when	
	Enter your Website's URL for eceiving ProfileRequest documents.		
	Profile URL:	Reset Profile	
Your current configurations will	PunchOut URL		
be automatically migrated to the new section under the name	PunchOut allows customers to perform shopping and product selection directly on your Website. Enter your Website's URL for receiving PunchOutSetupRequest documents. If you support ProfileRequest docum	nents (recommended), you can leave this field empty.	
'Default'	PunchOut Request URL:		
	Pricing Updates		
	If you support pricing list updates for catalogs, specify the URL where customers can obtain the updated pricing l	lists. The URL can either be a custom URL or the same as the PunchOut Request URL.	
	Get updated pricing lists from:		
		Save	

	Catalogs	
	File PunchOut Configuration	
Existing punchout URL and pricing URL will be 🔍	Manage catalogs for your customers using the catalog dashboard. Catalog files must be CIF, cXML, or Excel files (.cif, .xml, .xls or .zip). Some customers might have defined specific catalog	og validation rules, which you can view More
moved to 'Default' with the Description 'Migrated from CXML setup. They will continue		≪ Page 1 ✓
to work as before no changes are required.		Date Created
с .	LastName LastName	30 Nov 2021 30 Nov 2021
	Test Name 1 ABC Company Inc This is a sample of description, https://test.com/punchout/abc lastName Name	30 Nov 2021
	L View/Edit Test Delete V Create Refresh Search Catalog	
You can View/Edit the configuration as well as Delete them.	Home Enablement Workbench Orders v Fulfillment v Invoices v Payments v Catalogs Reports v Messalors	Create 🗸 🚥
	Catalogs	
	File PunchOut Configuration	
	Manage catalogs for your customers using the catalog dashboard. Catalog files must be CIF, cXML, or Excel files (.cif, .xml, .xls or .zip). Some customers might have defined specific catalog	g validation rules, which you can view More
		≪ Page 1 ∨
	Name Customer Name Description URL Created By	Date Created
Customers with no PunchOut configurations	No PunchOut Configuration	
will see an empty list	L View/Edit Test Delete ▼ Create Refresh I Search Catalog	

	Catalogs	5		Create PunchOut Config	guration	ок	Cancel
	File P	PunchOut Configuration		Fill out the following information to co	onfigure your PunchOut URL.		
	Manage c	atalogs for your customers using the catalog dashboard	d. Catalog files must be CIF, cXML, or Exc	Name:	• 1		
			Description	PunchOut URL:	PunchOut allows customers to perform shopping and product selection directly on your Website.		
		Name Customer Name	Description UF	L .	Enter your website's URL for receiving PunchOutSetupRequest documents. It is recommended to leave this field blank if you support ProfileRequest documents.		
	0	Default	Migrated from cxml setup htt	Visibility:			
		Test Name 1 ABC Company Inc	This is a sample of description,		Private - Choose the customer who will be directed to the URL below		
	4	View/Edit Test Delete 🔻	Create			Page 1	~ 》
L, View/Edit Test Delete ▼ Create Refresh					Customers 1		
			011lvJ5r54080557100152059d8				
	مارمم	"Create" to create a co	ofiguration that		04YKHaTh5407ce6c100153037125		
		"Create" to create a co			0BuuGoPD5407ceb7100153037165		
yo	u spe	cify the connection info	rmation for.		0dTIAcC35407ce05100153037c9		
No	te:				0dyHegyF5407ce9b10015303714d		
					0ifthp3x5408021c10015206140		
1.		does not create a catal	•		0INifi9y54080577100152059f0		
	only	stores how you connec	t to you		0.JgzNmWs5408058b100152059fe		
	webstore.			0LceZ]Y554b4bf2210028504219b			
S	The	customer selection sect	tion will not bo	1 L	0NYeLiau540804b110015205966		
Ζ.				Authentication:			
		le on the screen when t	•		Customized Authentication		
	VISID	ility is selected to Public	С.	Pricing Updates:	Select 🗸		
					If you support pricing list updates for catalogs, specify the URL where customers can obtain the updated pricing lists. The URL can either be a custom URL or the same as the PunchOut Request URL.		
				Server name indication:			
						ок	Cancel

Visibility: *

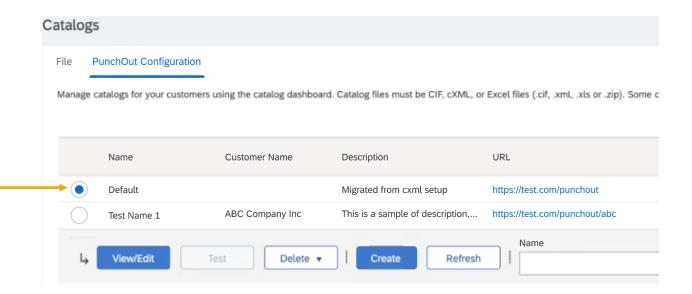
You can specify the URL to be for all customers or specific customer.

You have the option of specifying 1 URL per customer or you can also specify only one public URL for the customers depending on catalog visibility.

Your current setup will be migrated automatically under the name of "Default". You can add additional PunchOut URL including different URLs for different customers.

-		at have a trading relationship with you can viev	v and receive the catalog
	Customers	Catalog Validation Rules	Validation Status for Version 1
	ABC Company Inc	View	Pending Validation

Public - All Customers can view the catalog. Customers that have a trading relationship with you can also receive the published catalog

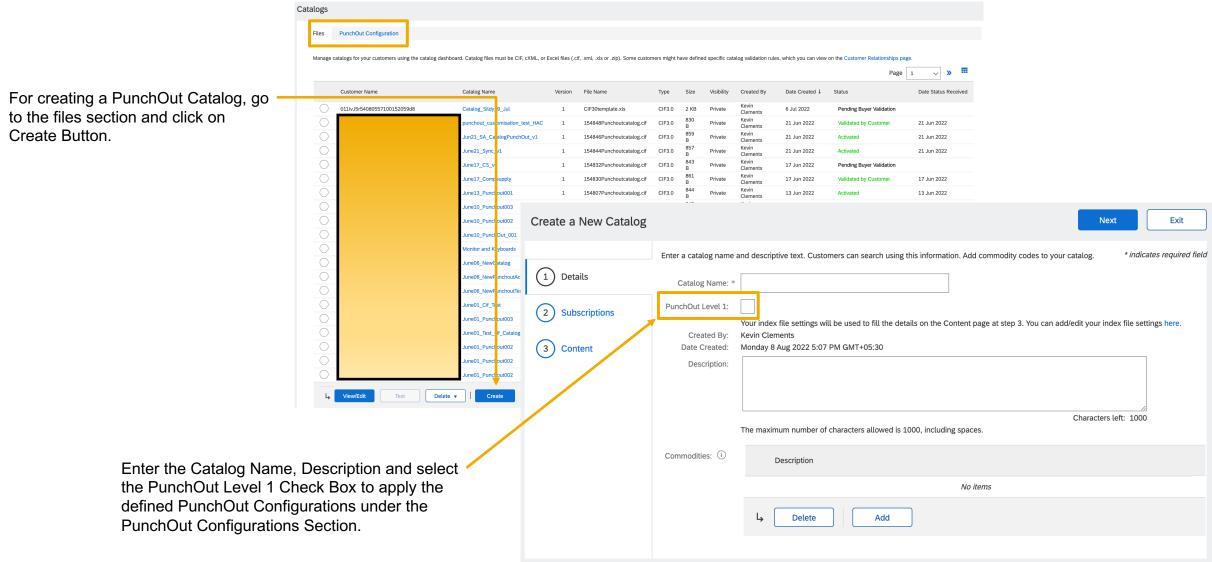


Introducing: Enhancements to PunchOut catalog configuration and creation

Provide a name, URL and any pricing update URLs.	Name: * PunchOut URL: * Authentication: *		erform shopping and product selection eiving PunchOutSetupRequest docume	new authentication (Sh new authentication me affect your cXML author directly on your webiste.	use the authentication under cXM nared secret/Certificate) for your echanism is applicable ONLY for entication.	URL. Providing the
	Pricing updates: *	Custom URL ~	https://customurl.com s for catalogs, specify the URL where cu	istomers can obtain the updated pricing	g lists, The URL can either be a custom URL or the same a	s the PunchOut Request URL
	Picks from			thentication: * O Default authentication	+	
cXML Setup			Au	Customized authentication	on	
cXML is an electronic format for sendir * Indicates a required field	ng and receiving business documents.	₩		Authentication method:	Certificate ~	
Authentication Method				Certificates:	MIDDI/CCAm6gAwlBAgICSewwDQYJKoZIhvcNAQEFBQAwbjELMAkGA1UEBhMC	N.
Ariba Network requires an authentication method	to process all cXML documents it validates.				vmx DDAKBgNVBAoTA1NBUDEUMBIGA1UECxMLRW5naW5lZXJpbmcxOzA5BgNVB MTMlKFy aWJhIEVuZ2luZWVyaW5nIFRIc3QgQ0EgKG5vdCBmb3lgcHJvZHVjdGlvbiB1c2Uj	
Select an	authentication method: 🔍 This se	lection will refresh the page content.			MB4XDTE4MDMyNjEyNTc0NVoXDTI4MDMyMzEyNTc0NVowVTELMAkGA1UEB CVVMx	iN .
	Current Shared Secret: *				FDASBgNVBAoTC0FyaWJhLCBJbmMuMRQwEgYDVQQLEwtFbmdpbmVlcmluZz aMBgG	
	New Shared Secret: *	(j)		Backup certificates:		
	Confirm Shared Secret: *					
Server name indiation: *	💽 On 🔶	 Switch this off if y is not SNI enable 	•			

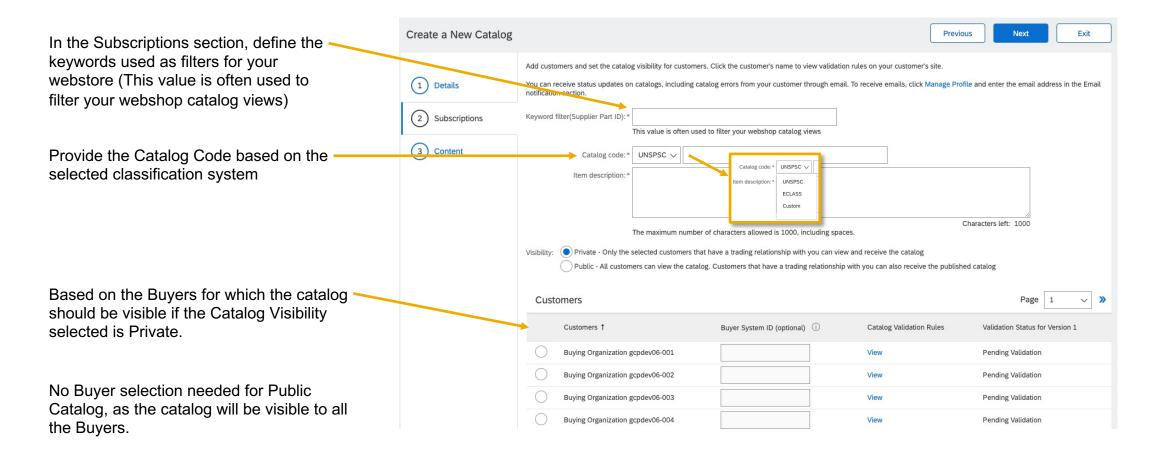
	Home B	Enablement	Workbench	Orders \checkmark	Fulfillment \checkmark	Invoices \checkmark	Payments $\!$	Catalogs	Reports \checkmark
	Catalogs								
Under the 'PunchOut Configuration' you will now find a place to create	Files	PunchOut	Configuration						
your Index File Settings		e your PunckOu Index File Setti		r all your custon	ners or specific custo	mers.			
	Level 1 Pi	unchOut Ir	ndex Templa	te					
		Suppl	lier ID:* ANID	✓ AN02000	121414				
Commonly re-used L1 index file data		Key	words:*						
expedites the catalog creation process		Short	name: *						
		I	mage: Enter a l	JRL					
		Thun	nbnail: Enter a l	JRL					

Feature in Detail Introducing: Creating a Catalog with Index File



Next

Feature in Detail Introducing: Creating a Catalog with Index File



	Edit a Catalog Exit	
Feature in Detail	You can download the catalog to your local machine, in one of the available formats by clicking the appropriate 'Download' button. In some cases a CIF Download	More
	2 Content Created at: Tuesday 21 Jun 2022 12:54 PM GMT+05:30 Size: 830 B Type: CIF3.0 Status: Ready	
Once the user clicks on Validate and Publish Catalog, a ———————————————————————————————————	Download as CIF Excel Download	
This Catalog File can be viewed in the Content Section and can be downloaded as CIF file.	Click 'Convert to Excel' to convert the catalog file to Excel format. Then click 'Refresh Status' to update the conversion status. When the catalog is ready you ca download the converted Excel file. Created at: Tuesday 21 Jun 2022 12:55 PM GMT+05:30	μ
The CIF file can also be converted to Excel format and downloaded in Excel Format.	Size: 6 KB Type: Excel Status: Ready Convert to Excel Refresh Status Download as Excel	
	Previous Exit	
Sample CIF File	T: UTF-8 DE: F RMAT: UNSPSC ICY: USD ERID_DOMAIN: NETWORKID UNT: 1 IAMP: 2022-05-23 00:33:04 America/Los_Angeles	
Various Field Names FIELD defining the Catalog Items DATA	TS: This is a CIF 3.0 file with punch out item generated by Ariba.com AMES: Supplier ID, Supplier Part ID, Manufacturer Part ID, Item Description, 0000106,MonitorAdmin,AAA,"Monitoring parts",4600100,1,EA,1,MMM-C,,,,{UNSPSC=4	
	olier URL, Manufacturer URL, Market Price, Classification Code, Keywords, Short Name, Image, Thumbnail, PunchOut Er Isung-galaxy-tab-s7-lite-fe-smt738uzka,https://ss7.vzw.com/is/image/VerizonWireless/samsung-galaxy-tab-s7-lite-fe-s	

Introducing: Creating a Catalog with Index File

Create	e a New Catalog					(Previous	Next	Exit				Leve	l 1 PunchOut I	ndex 1	Femplate				
	Details	Add customers and set the ca You can receive status updat email address in the Email no	es on catalogs, inclu				-		ofile and enter the	e				Supplier ID:*	ANID	V ANO:	1000000106			
2	Subscriptions	Keyword filter(Supplier Part II	·											Keywords:*	Compu	ter equipmen	t			
3	Content	Catalog cod		ten used to filter yo	our webshop cata	alog views								Short name:*	Compu	ter supplies m	naterial			
		Item description	on * Computer equ	uipment										Image:	https://s	ss7.vzw.com/i	s/image/Verizon	Wireless/samsu	ng-gal	
									7					Thumbnail:	https://s	ss7.vzw.com/i	s/image/Verizon	Wireless/samsu	ng-gal	
	A	в	С	D	spe		the L1	r the field Index Te og file. H		-				N		0	Ρ	Q	R	S
1 CIF_	I_V3.0																			
2 CHA	RSET:	UTF-8																		
3 LOA	DMODE:	F																		
4 COD	EFORMAT:	UNSPSC																		
5 CUR	RENCY:	USD																		
6 SUP	PLIERID_DOMAIN:	NETWORKID																		
	ICOUNT:	1																		
8 TIME	STAMP:	2022-08-09 0	1:59:51 Amer	rica/Los And	geles															
9 UNU		TRUE																		
10 COM		This is a CIF 3	0 file with pu	unch out iten	n generated	d by Ariba c	om													
	DNAMES: Supplier							eal ead Time	Manufactu	u Supplier I	JI Manufactu	Market Pri	c Classificati	Keywords		Short Nam	Image	Thumbnail	PunchOut	Enabled
12 DAT			manulati				onit of W		manaraott	. Supplier (. manufactu		Sussinioati			enon nan	inago	manoriali	. anonout	
		· · · · · · · · · · · · · · · · · · ·			T	-									_	_	-			
	1000000106	Accessories	AAA	Computer	123456	1	FA	<u>M</u>	MMM-C				{UNSPSC=	Computer equip	ment	Computer	<pre>shttps://ss7</pre>	https://ss7	true	
	1000000106 OFDATA	Accessories	AAA	Computer	123456	1	EA	7	MMM-C				{UNSPSC=	Computer equip	ment	Computer	https://ss7 ؛	. https://ss7	true	



www.sap.com/contactsap

© 2022 SAP SE or an SAP affiliate company. All rights reserved.

No part of this publication may be reproduced or transmitted in any form or for any purpose without the express permission of SAP SE or an SAP affiliate company. The information contained herein may be changed without prior notice. Some software products marketed by SAP SE and its distributors contain proprietary software components of other software vendors. National product specifications may vary. These materials are provided by SAP SE or an SAP affiliate company for informational purposes only, without representation or warranty of any kind, and SAP or its affiliated companies shall not be liable for errors or omissions with respect to the materials. The only warranties for SAP or SAP affiliate company products and services are those that are set forth in the express warranty statements accompanying such products and services, if any. Nothing herein should be construed as constituting an additional warranty. In particular, SAP SE or its affiliated companies have no obligation to pursue any course of business outlined in this document or any related presentation, or to develop or release any functionality mentioned therein. This document, or any related presentation, and SAP SE's or its affiliated companies' strategy and possible future developments, products, and/or platforms, directions, and functionality are all subject to change and may be changed by SAP SE or its affiliated companies at any time for any reason without notice. The information in this document is not a commitment, promise, or legal obligation to deliver any material, code, or functionality. All forward-looking statements are subject to various risks and uncertainties that could cause actual results to differ materially from expectations. Readers are cautioned not to place undue reliance on these forward-looking statements, and they should not be relied upon in making purchasing decisions. SAP and other SAP products and services mentioned herein as well as their respective logos are trademarks or registered trademarks of SAP SE (or an SAP affiliate company) in Germany and other countries. All other product and service names mentioned are the trademarks of their respective companies. See www.sap.com/trademark for additional trademark information and notices.



