



# Feature at a Glance Enhancements to Setting External APIs in Forms to Pull and Push Data

Sean McGann, SAP Ariba Target GA: November 2020

CONFIDENTIAL





## Introducing: Enhancements to Setting External APIs in Forms to Pull and Push Data

### **Customer challenge**

Currently external APIs in Custom Forms support only simple fields such as the Input field, Text area, and Checkbox widgets. Customers need additional widgets to automate processes, extend their solutions, and use Custom Forms to their fullest capabilities.

### Meet that challenge with

#### **SAP Ariba**

The enhancements in this feature enable support for other form fields such as **Data source chooser**, **Attachment**, **Date and time**, **Dropdown**, and **Data table**. In addition, it introduces a new API setting user-interface for mapping form fields and widgets to external API response fields. Support is also available for specific form document fields.

## **Experience key benefits**

This feature introduces enhancements to the existing Setting External APIs to pull data in forms feature. These enhancements enable a user belonging to the Custom Form Designer group to map all form fields / widgets in a custom form to an external API response field.

#### Solution area

- · SAP Ariba Buying and Invoicing
- SAP Ariba Buying
- SAP Ariba Buying and Invoicing, with the guided buying capability
- SAP Ariba Buying, with the guided buying capability

## Implementation information

This feature is automatically on for all customers with the applicable solutions but requires **customer configuration**.

## **Prerequisites and Restrictions**

- Prerequisites: You must be registered to use the SAP
   Ariba developer portal. Your own APIs must be registered
   on the "My APIs" tab on the SAP Ariba developer portal.
   You must be a member of the Custom Form Designer
   group and Custom Form Administrator group.
- Restrictions: These APIs must use the REST protocol.
   They may not duplicate the functionality of an SAP Ariba API in any way. SAP Ariba recommends against the exchange of personal data using the external APIs. If such information is passed or received using external API calls, the customer takes full responsibility for that data. SAP Ariba recommends mapping one API per form document.

# Introducing: Enhancements to Setting External APIs in Forms to Pull and Push Data

## **Widgets**

The following table shows the widgets supported by the enhanced functionality. It shows support for mapping input request from the form to the API as well as for mapping output response from APIs to forms.

Widget	Input request support	Output response support
Input field	Yes	Yes
Text area	Yes	Yes
Dropdown	Yes	Yes
Checkbox	Yes	Yes
Multiple choice	Yes	Yes
Date and time	Yes	Yes
Currency	Yes	Yes
Currency type	Yes	Yes
Data source chooser	Yes	Yes
Data table	Yes	Yes*
Attachment	Yes	No*
Paragraph	No	Yes
Section header	No	No
Hyperlink	No	No

<sup>\*</sup> See restriction table in next slide for more information.

## Introducing: Enhancements to Setting External APIs in Forms to Pull and Push Data

#### **Detailed feature information**

The following restrictions apply to the enhancements to the setting external APIs in forms feature:

- Attachment only supports sending attachment files from a form to an external API.
- Paragraph text only supports populating data in the form from an external API.
- Data table does not support Attachment for mapping.
- Section header and Hyperlink do not support API mapping.

## Introducing: Enhancements to Setting External APIs in Forms to Pull and Push Data

#### Form document fields supported for mapping

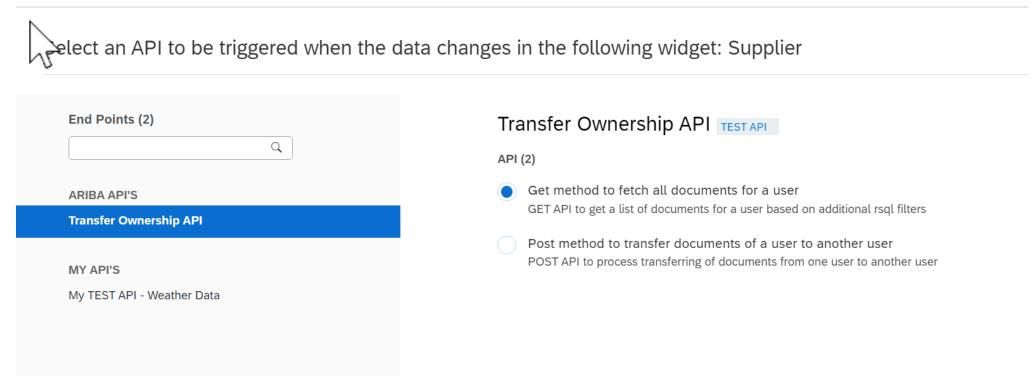
In addition to the widgets, the following form document fields are supported for mapping, when configuring external API mapping to be triggered by the **Post form submit** event:

- id, (the document ID)
- uniqueName
- name
- approvalStatus
- templateld
- templateVersion,
- userId
- createDate
- submitDate
- saveTime

## Introducing: Enhancements to Setting External APIs in Forms to Pull and Push Data

#### **Updates to Triggers and API Section**

Clicking Add API or Edit API opens a redesigned user-interface to map the form fields to the API response fields. The first page lists all the API groups that are available for mapping, on the left of the page. You can search for APIs in the End Points field. The main area of this page displays the list of APIs in the selected API group.

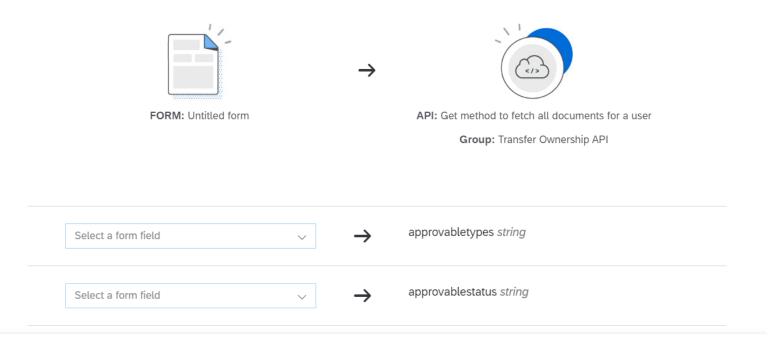


## Introducing: Enhancements to Setting External APIs in Forms to Pull and Push Data

### **Configure API page:**

The second page displays options to map form fields to the API response fields. The field on the left side is the Field you would want updated within the form. The field on the right side designates that API response field that it is mapped to.

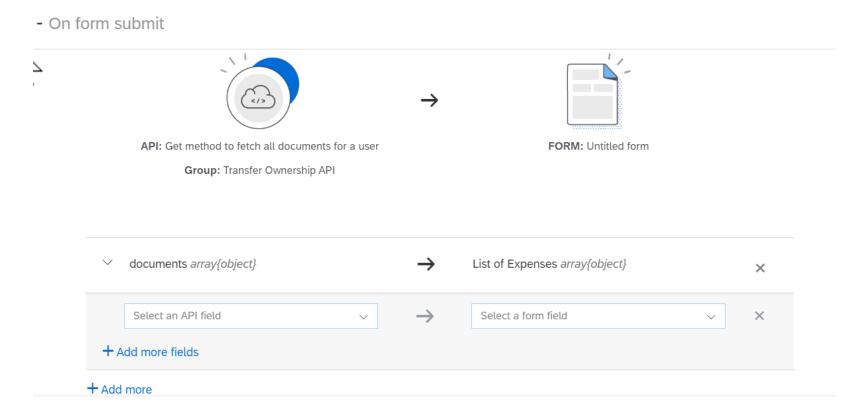
Configure API for "Supplier" - On value change



# Introducing: Enhancements to Setting External APIs in Forms to Pull and Push Data

## **Configure API page:**

The third page has options to map the API response fields to form fields.



# Introducing: Audit Search API

### **SAP Ariba Extensibility Community**

- Have questions about Custom Forms? The below link provides a forum for customers, partners, and SAP Ariba to:
  - Discuss potential use cases
  - Idea share
  - Ask and answer questions
  - View documentation on Custom Forms (as well as other extensibility features)
  - View and listen to videos and podcasts about SAP Ariba extensibility
  - Find out more information on becoming an SAP Ariba Partner
  - Find out more about what types of extension applications partners are offering today

https://community.sap.com/topics/ariba-extensibility