



eSH P Workbench Tile

SUPPLIER GUIDE

May 2022

RICHEMONT





2

WORKBENCH

Focus on the "Items to confirm" tile





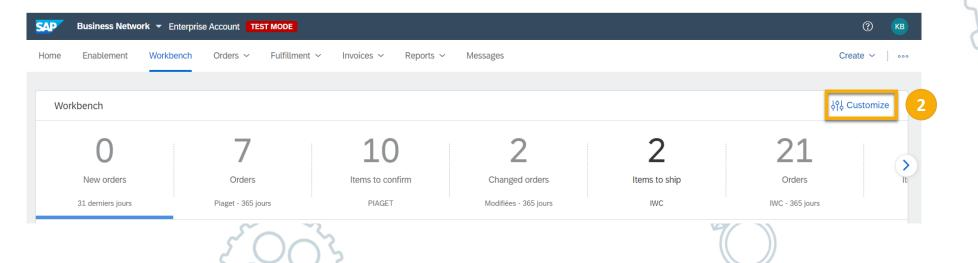
ITEMS TO CONFIRM TILE CREATION



Click on Workbench [1] on the home page











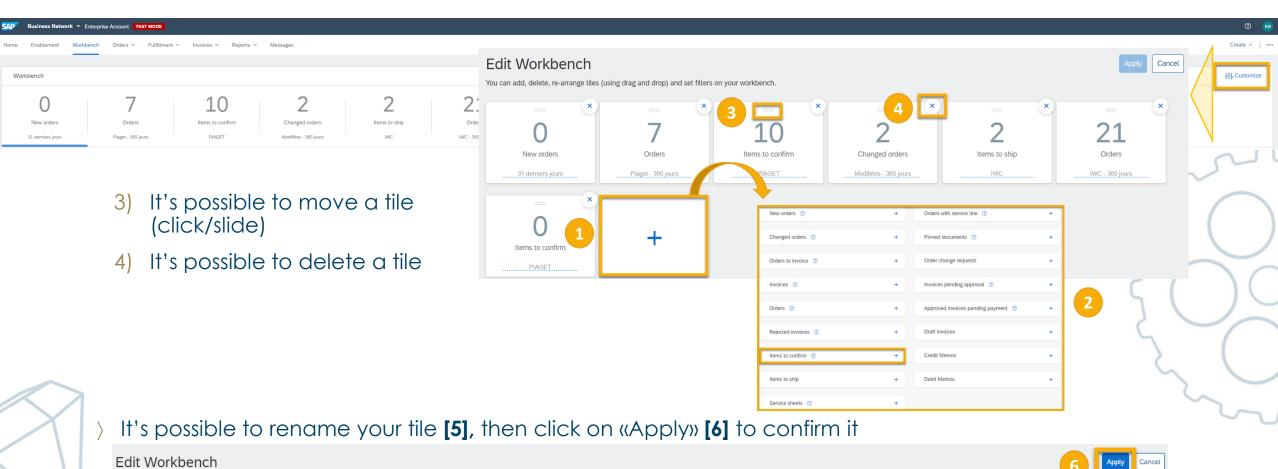


ITEMS TO CONFIRM TILE CREATION

You can add, delete, re-arrange tiles (using drag and drop) and set filters on your workbench.



> To create a tile click on «+» [1], then choose the following type of tile: «item to confirm» [2]:



Items to confirm

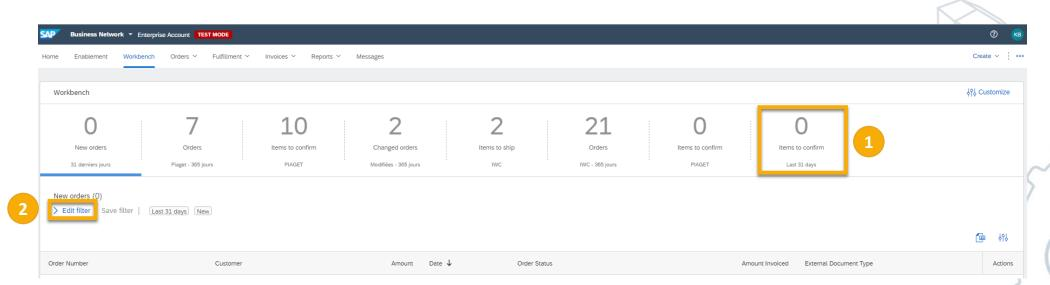
4

ITEMS TO CONFIRM TILE CREATION



- You will find your new tile in the Workbench [1]
- > To start your tile configuration click on «Edit filten» [2]





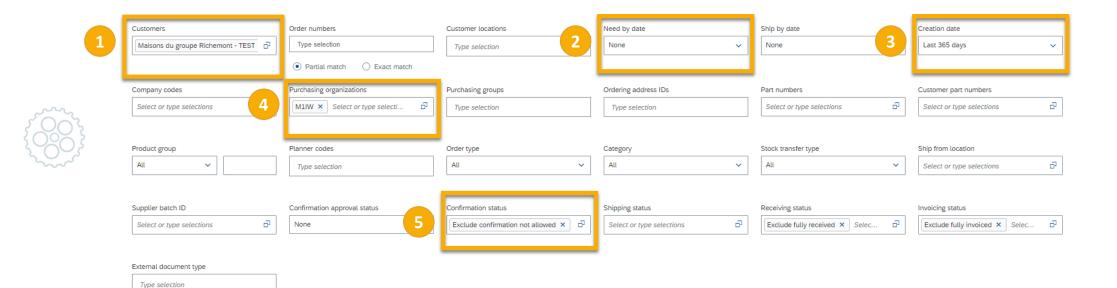
We advise you to create a tile for each Maison you are working with





ITEMS TO CONFIRM TILE - FILTER CONFIGURATION







- Customers: Maisons of the Richemont Group [1]
- Need by date : None [2]
- Creation Date : Last 365 days [3]
- Purchasing Organizations (choose a specific Maison) [4]
- Confirmation status (works by exclusion) [5]
 - ✓ Exclude confirmation not allowed: Excludes orders that are not awaiting confirmation
 - ✓ Exclude fully confirmed: excludes fully confirmed orders
- When the filter settings are complete, click on « Apply » [6]



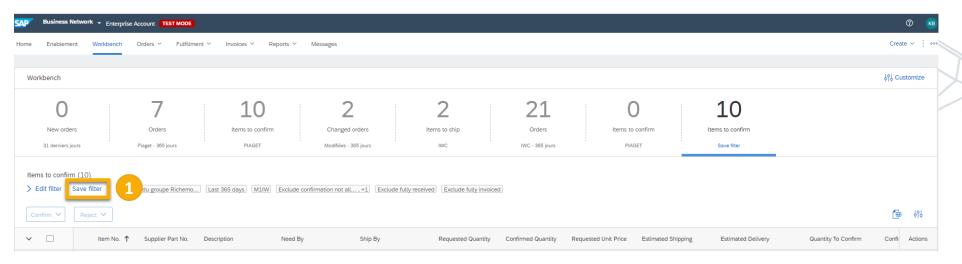




ITEMS TO CONFIRM TILE - FILTER CONFIGURATION

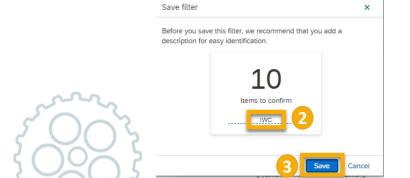


When the filters are applied, select « save filter » [1]





Save filter by clicking on «Save» [3]

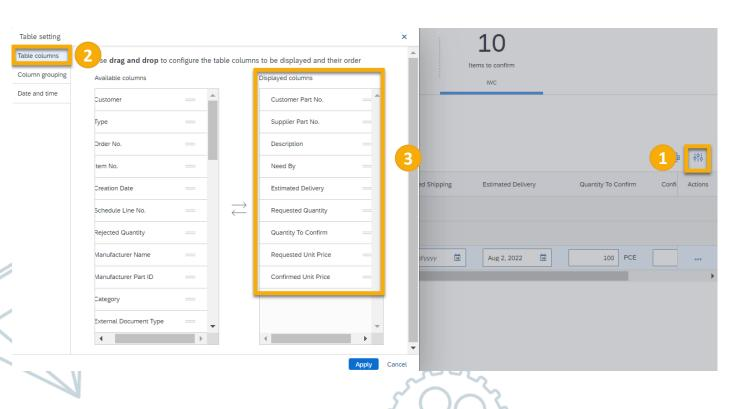


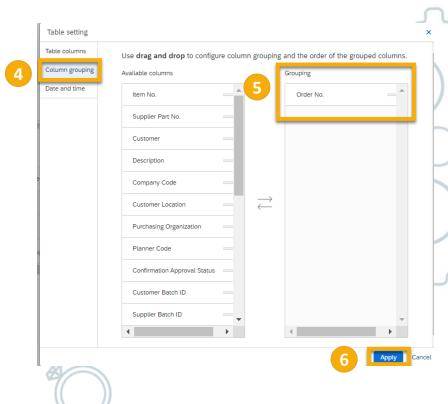




ITEMS TO CONFIRM TILE - COLUMNS MANAGEMENT

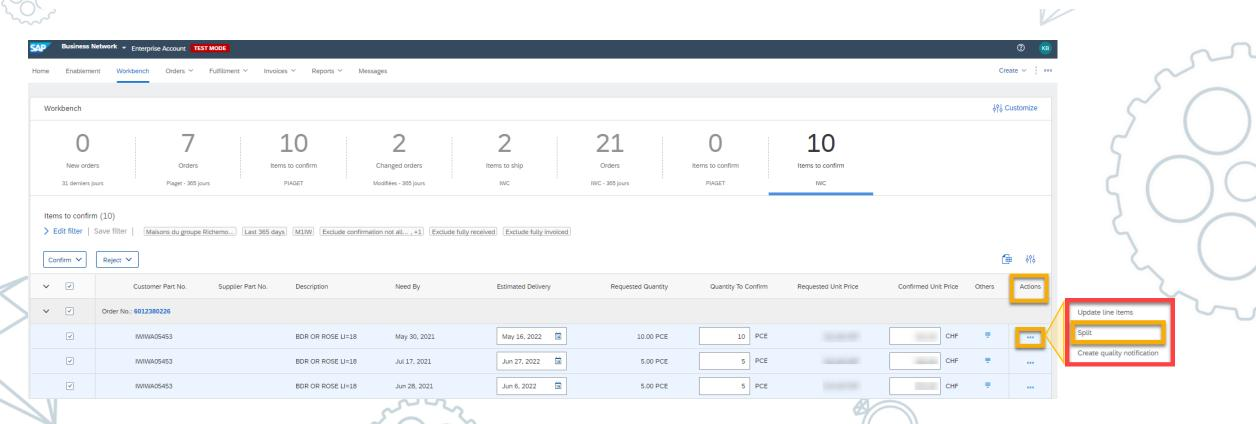
- When you have finished to setting up your tile, you can change the column display by clicking on the parameter symbol [1]
- > We advise you to show columns from table columns [2] according to the following order [3]
- The gathering of columns is possible [4], it is recommended to group by item No [5]
 - When the columns configuration is over, click on «Apply» [6]





ITEMS TO CONFIRM TILE - COLUMNS MANAGEMENT

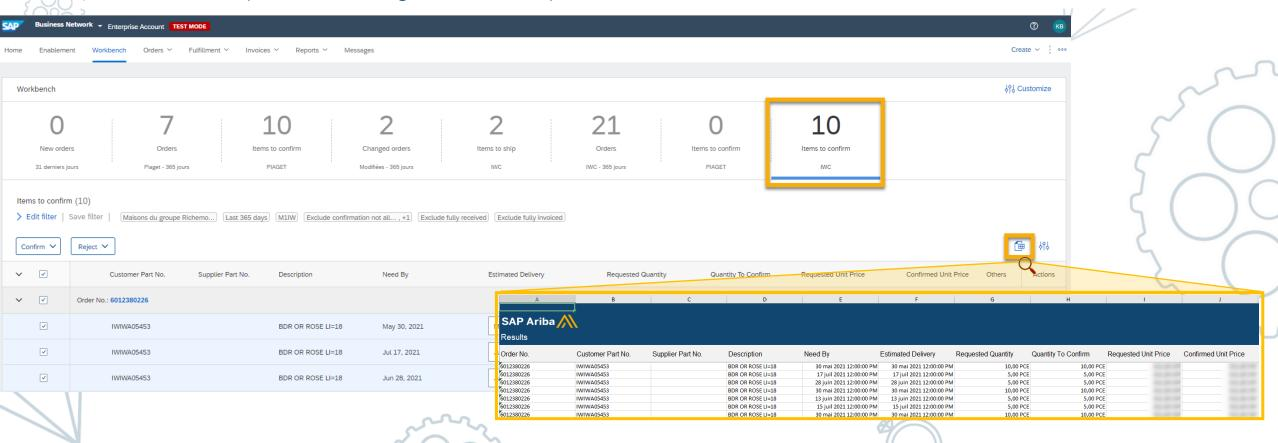
-) It's possible to split purchase order from this list by selecting one or several purchase orders, one or several lines with **Actions** menu
- It's possible to change estimated delivery date
 - If you need to change the price please make sure to inform the Maison



TILES EXTRACTION INTO AN EXCEL FILE



- You have the possibility to extract all your tiles created with your predefined columns in Excel format (cf. below picture)
- You just need to click on this button 🕒 and the Excel file will be downloaded
 - It will enable you to have a global view of your tiles in an editable and shareable format





RICHEMONT



